

Safe Harbor Notice

- The following presentation may contain forward-looking statements
 regarding, among other things, our financial condition, future expansion
 plans and business strategies based on our current expectations and
 projections about future events. Although we believe that these
 expectations and projections are reasonable, such forward-looking
 statements are inherently subject to risks, uncertainties and assumptions.
- The company undertakes no obligation to publicly update or revise any forward-looking statements whether as a result of new information, future events or otherwise. The actual results could differ materially from those contained in these forward-looking statements.



Agenda

Welcome

3Q20 Financial Results and 2021 Outlook

Key Messages

Q&A

Live Demo and Refreshment Time

Howard Chen

Howard Chen

Kevin Yang




The Impact of US-China Confrontation



U.S.– China Trade War



Technology Confrontation



Financial War



Capacity Planning



Manufacturing Capacity







	Hsinchu,Taiwan	Ha Nam, Vietnam	Kunshan & Changshu
Capacity (by production)	≈ 14%	≈ 32%	≈ 55%
Capacity (by revenue)	≈ 5%	≈ 40%	≈ 50%
Product	Pilot Run	Wi-Fi Product, LTE, Gateway, GPON, Module, Sip Module	Wi-Fi Product, LTE, Gateway, GPON, Module, Sip Module

Challenges and Opportunities



Challenges











Tariff

Worsen
Condition of
China
Manufacturing

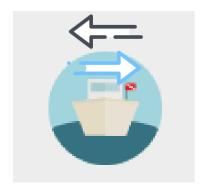
COVID 19

Currency Risk

Material Shortage



Opportunities







Transfer Order Effect

Clean Network

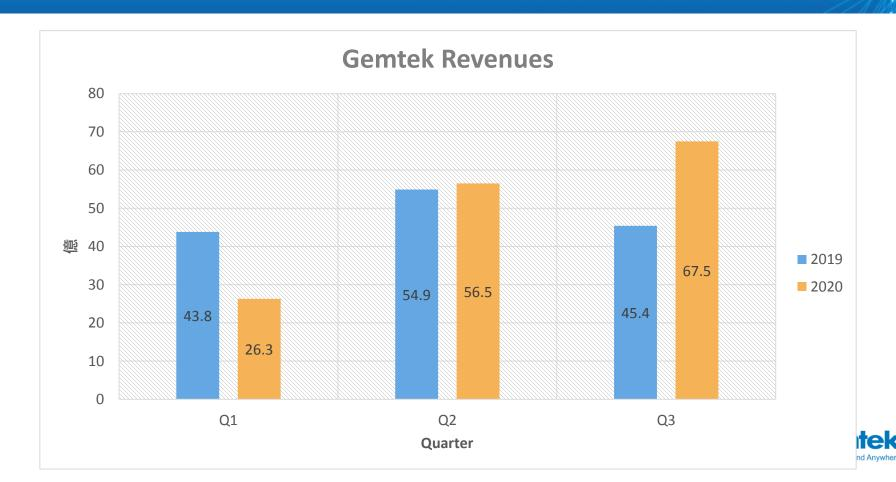
Declining
Competitiveness of
China



Financial Results



2020 Revenue Increase

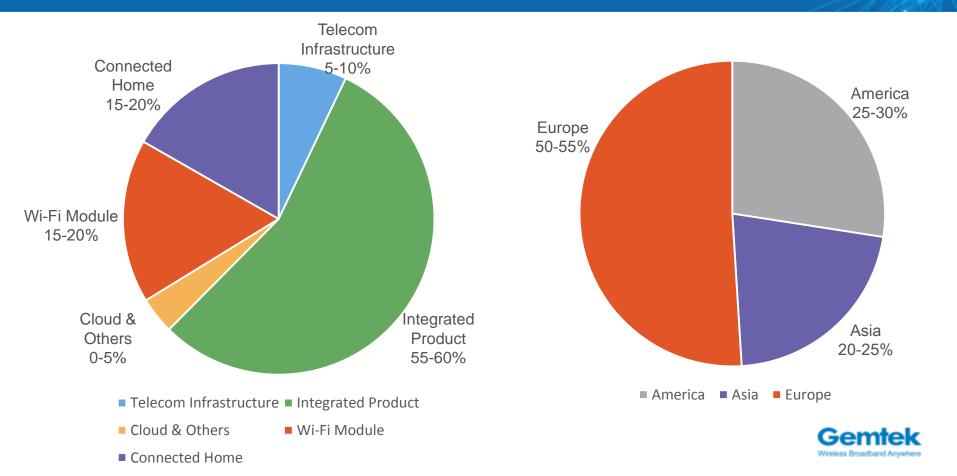


Consolidated Comprehensive Income (IFRS)

In NTD\$ Thousands	3Q 2020	3Q 2019	YOY	1Q-3Q 2020	1Q-3Q 2019	YOY
Operating Revenue	6,752,034	4,547,164	+48%	15,040,706	14,429,289	+4%
Gross Margin Rate	11.91%	10.57%	+13%	11.50%	9.42%	+22%
Operating Expenses	495,840	418,526	+18%	1,352,428	1,285,751	+5%
Operating Income	308,120	62,214	+395%	377,274	73,631	+412%
Non-Operating Income and Expenses	1,038,776	60,220	+1625%	1,075,967	302,098	+256%
Net Income	1,239,707	92,279	+1243%	1,295,913	286,903	+352%
Net Income Rate	18.36%	2.03%	+804%	8.62%	1.99%	+333%
EPS (NTD)	3.48	0.25	+1292%	3.54	0.8	+343%



2020 Q3 Product Breakdown (by revenue)



2020 Summary

1H2020



Production has been impeded due to shortage of labor and materials





WFH brings new business opportunities



Deferred shipment to 2Q20



Spin off Ampak, increase non-operating income



WFH trend from COVID-19



Company operation are getting better



Outlook



2021 Outlook







New Technology

New Customers

New Applications




Market Trends



2018-2020 US – China Confrontation



The US - China Tech War Is Getting Fiercer



Challenges and Opportunities

Challenges





Currency Risk



Policy may change in the future

Opportunities



Transfer order effect



Clean network



Declining Competitiveness of China



The Landscape of 5G

5G will differentiate itself by delivering various improvements:



Decrease in latency: Delivering latency as low as 1 ms.



Spectrum efficiency: Achieving even more bits per Hz with advanced antenna techniques.



Connection density: Enabling more efficient signaling for IoT connectivity.



Traffic capacity: Driving network hyper-densification with more small cells everywhere.



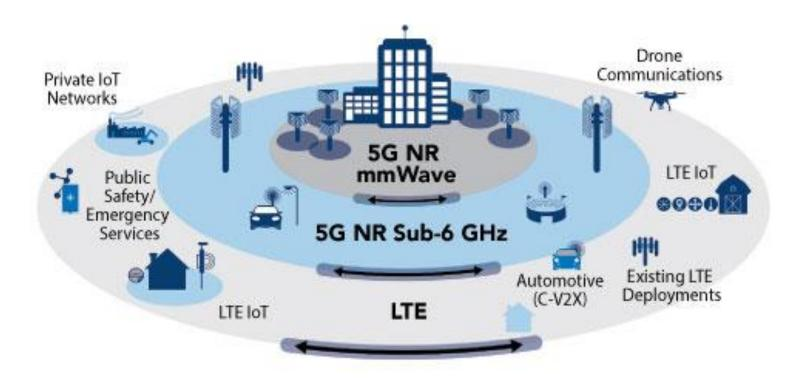
Experienced throughput: Bringing more uniform, multi-Gbps peak rates.



Network efficiency: Optimizing network energy consumption with more efficient process

Source: Quora.com

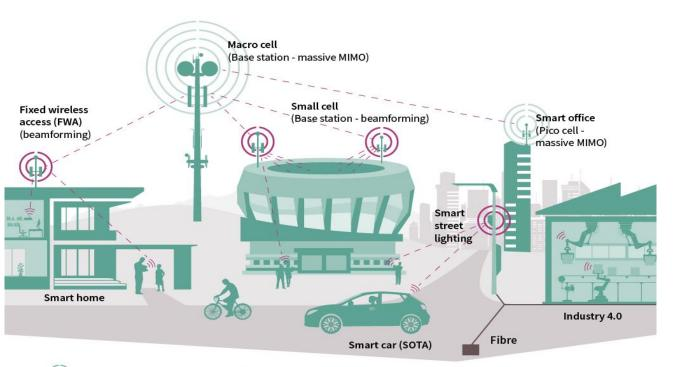
5G Frequency Band Comparison





Telecom Infrastructure

Smart and connected - the communication of tomorrow with 5G



Base Station

Small Cell

Mobile Terminal Equipment

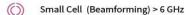
Fixed Terminal Equipment

MERC

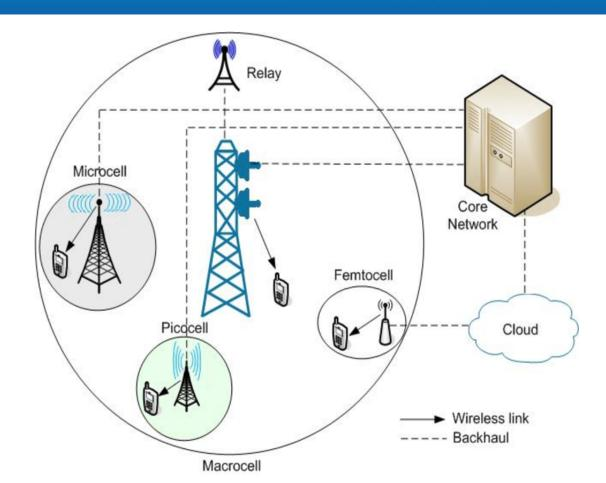
Switch

Gemtek Wireless Broadband Anywhere

Base station (Macro cell, massive MIMO) < 6GHz



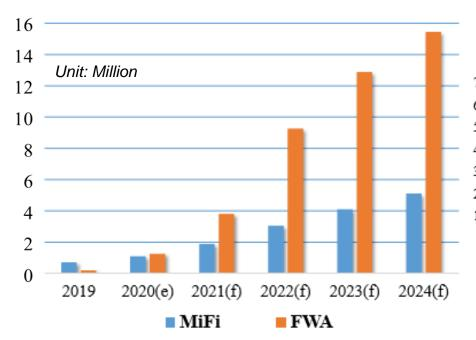
Telecom Infrastructure



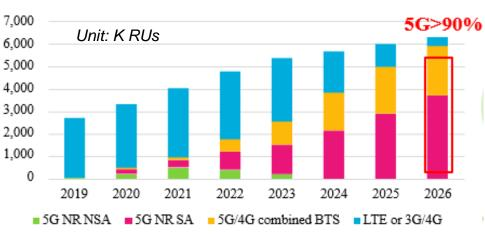


5G Forcast

Global 5G CPE shipment forecast



Global small base station market forecast



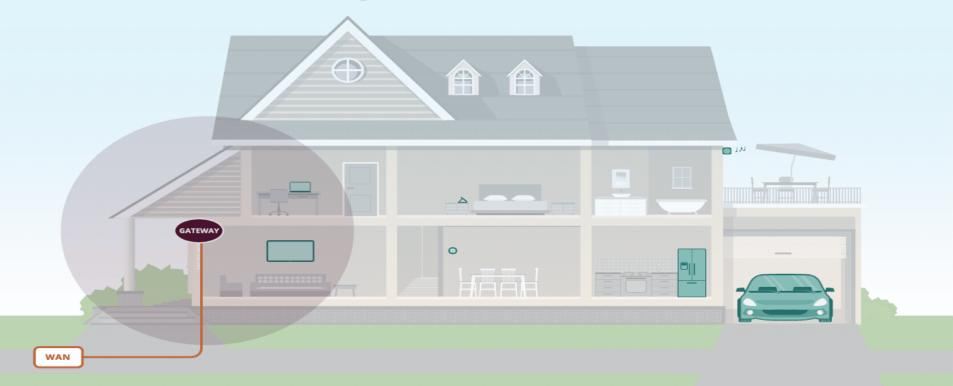
Source:MIC



New Technology – Wi-Fi 6

Wi-Fi CERTIFIED EasyMesh™:

Smart, extended coverage home Wi-Fi®



Wi-Fi 6E brings Wi-Fi® into 6 GHz

Features



More, contiguous spectrum



Wider channels



Less interference

Benefits



Gigabit speeds



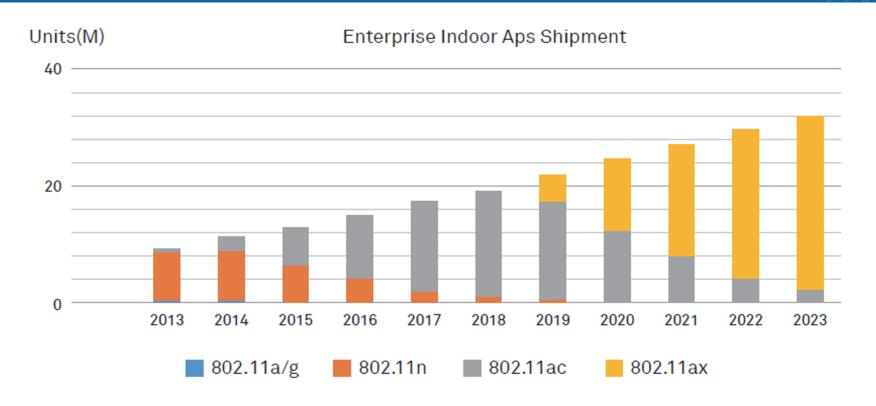
Extremely low latency



High capacity

Source: Wi-Fi Alliance

Wi-Fi 6







THANK YOU

















